2018-2023 PROGRESS IN CAPITOL VIEW







Residential Units Source: 2021 Oklahoma County Tax Assessor



39% Owner-Occupied **61%** Non Owner-Occupied Source: 2021 Oklahoma County Tax Assessor



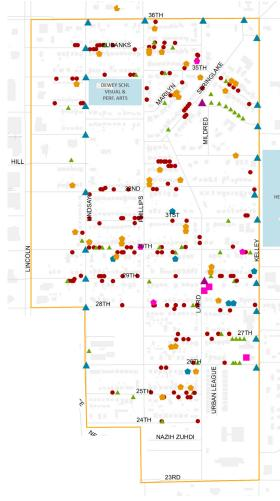
\$70,312 Average SF Residential Source: 2021 Oklahoma County Tax Assessor



Action Median Household Income Source: 2020 ACS 5-Year Estimates



11,685 Employees within 1 mile radius Source: Greater OKC Chamber of Commerce

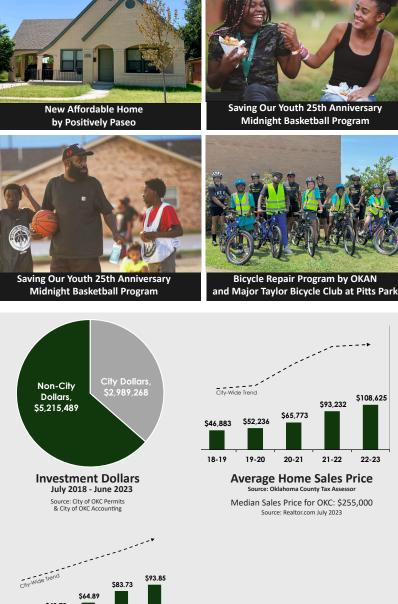


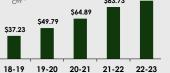
SNI Neighborhood Projects

- New Signage 23
- Neighborhood Projects 3
- SNI Grant: Public Art 2
- Housing Rehab 37
- New Affordable Housing 7
- Safe and Tidy Program 4
- Hazardous Tree Removal 162
- Tree Planting 47 Mobile Pet Vaccination Clinic Personal and Neighborhood Safety Workshop Legacy of Love: Family Estate Planning Workshop Tree and Landscape Workshop Housing and Legal Workshop After School and Summer Programs

SNI Partner Projects

Rebuilding Together Projects - 26 Catholic Heart Work Camp Projects - 7 Monthly OKC Mobile Market





Avg Sales Price Per Sq Ft Source: Oklahoma County Tax Assessor

Median List Price Per Sq Ft for OKC: \$168 Source: Realtor.com July 2023 19-20 20-21 21-22
Crime Incidents
Source: OKC Police Department

225

236

221

18-19

265

22-23

Average for OKC: 48 Per Sq Mile Source: Neighborhoodscout.com July 2023