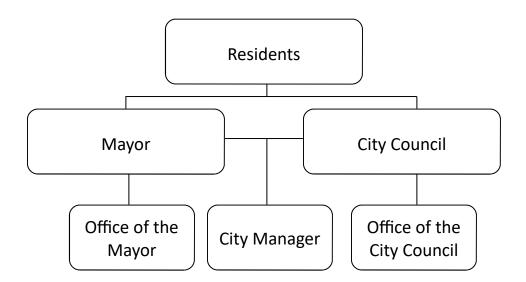
# **Mayor and City Council**

David Holt, Mayor
Bradley Carter, City Council Ward 1
James Cooper, City Council Ward 2
Barbara Peck, City Council Ward 3
Todd Stone, City Council Ward 4
Matt Hinkle, City Council Ward 5
JoBeth Hamon, City Council Ward 6
Lee Cooper Jr., City Council Ward 7
Mark K. Stonecipher, City Council Ward 8



## **COUNCIL STRATEGIC PRIORITIES**

City Council has established Strategic Priorities for addressing critical issues facing the City. These priorities provide guidance for the organization as the budget is developed. The following are the Council Priorities adopted by the City Council in 2017; more detail can be found beginning on page A-13.

Our priorities are grounded in the lessons of the City's history and the values of inclusiveness, mutual respect and self-reliance that are the hallmarks of our future. We will be responsive to our residents' needs as we address these priorities and continue to deliver what we promise. Our focus is to improve the quality of life for every Oklahoma City resident.



Promote safe, secure, and thriving neighborhoods



Develop a transportation system that works for all residents



Maintain Strong Financial Management



Enhance recreation opportunities and community wellness



Encourage a robust local economy




Uphold high standards for all City services



Continue to pursue social and criminal justice initiatives

# **MAJOR BUDGET CHANGES**

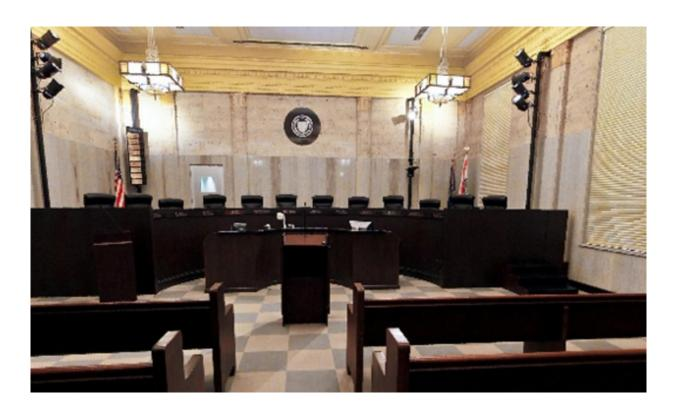
Office of the Mayor and City Council Major Budget Changes Amount Positions					
1.	Changes in personnel related costs such as salaries, merit,		5		
	retirement, health insurance, and other benefits				



## **EXPENDITURES**

Summary of Expenditures by Purpose	FY24 Actual	FY25 Adopted Budget	FY26 Proposed Budget	Percent Change	
Experience by Full pose	Accuai	Adopted Badget	Troposed Budget	Change	
Operating Expenditures					
Office of the City Council	\$907,971	\$902,660	\$941,672	4.32%	
Office of the Mayor	415,925	483,896	490,962	1.46%	
Total Operating Expenditures	\$1,323,896	\$1,386,556	\$1,432,634	3.32%	
Non-Operating Expenditures					
Capital Expenditures	<u></u> \$0	\$10,500	\$0	-100.00%	
Total Non-Operating Expenditures	\$0	\$10,500	\$0	-100.00%	
Department Total	\$1,323,896	\$1,397,056	\$1,432,634	2.55%	

Summary of Expenditures by Funding Source	FY24 Actual	FY25 Adopted Budget	FY26 Proposed Budget	Percent Change
General Fund Capital Improvement Projects Fund	\$1,323,896 0	\$1,386,556 10,500	\$1,432,634 0	3.32%
Total All Funds	\$1,323,896	\$1,397,056	\$1,432,634	2.55%



# **POSITIONS**

Summary of Positions by Purpose	FY24 Actual			Percent Change	
Office of the City Council Office of the Mayor	4.00 2.60	4.00 2.60	4.00 2.60	0.00% 0.00%	
Department Total	6.60	6.60	6.60	0.00%	

Summary of Positions by Funding Source	FY24 Actual	FY25 Adopted Budget	FY26 Proposed Budget	Percent Change
General Fund	6.60	6.60	6.60	0.00%
Department Total	6.60	6.60	6.60	0.00%



## **MAYOR AND CITY COUNCIL LINES OF BUSINESS**

### **OFFICE OF THE CITY COUNCIL**

• The Office of the City Council Program provides accurate and timely information to Council for the adoption of City policies, and provides coordination, research, and administrative/constituency services to Council, and supports the development and implementation of Council priorities, and community programs that enhance the quality of life for residents.

#### Office of the City Council Positions and Budget

	F	FY24		FY25		FY26	
	Adopted	Actual	Adopted	Adopted	Proposed	Proposed	
Program	Positions	Expenses	Positions	Budget	Positions	Budget	
Office of the City Council	4.00	\$907,971	4.00	\$902,660	4.00	\$941,672	
Line of Business Total	4.00	\$907,971	4.00	\$902,660	4.00	\$941,672	

#### OFFICE OF THE MAYOR

The Office of the Mayor Program provides information and support to the Mayor so he can sustain
public support for Mayor and Council priorities, guide policymaking for the Mayor and Council,
provide oversight to City services on behalf of the people of Oklahoma City, make appointments to
City boards and commissions, enhance the external perception of Oklahoma City and provide
outreach services to the community so they can experience a high degree of satisfaction with City
services.

#### Office of the Mayor Positions and Budget

	FY24		FY25		FY26	
	Adopted	Actual	Adopted	Adopted	Proposed	Proposed
Program	Positions	Expenses	Positions	Budget	Positions	Budget
Office of the Mayor	2.60	\$415,925	2.60	\$483,896	2.60	\$490,962
Line of Business Total	2.60	\$415,925	2.60	\$483,896	2.60	\$490,962